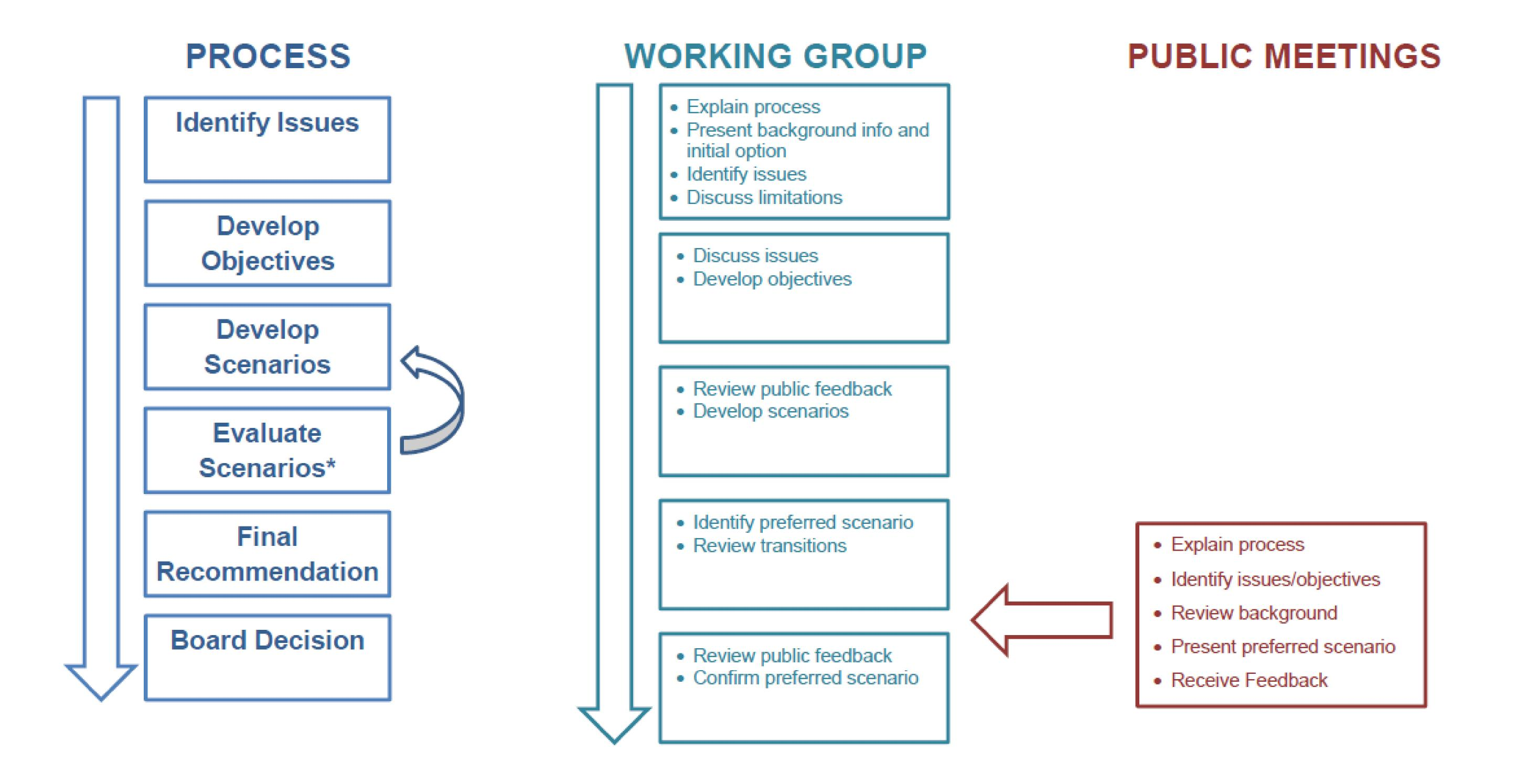

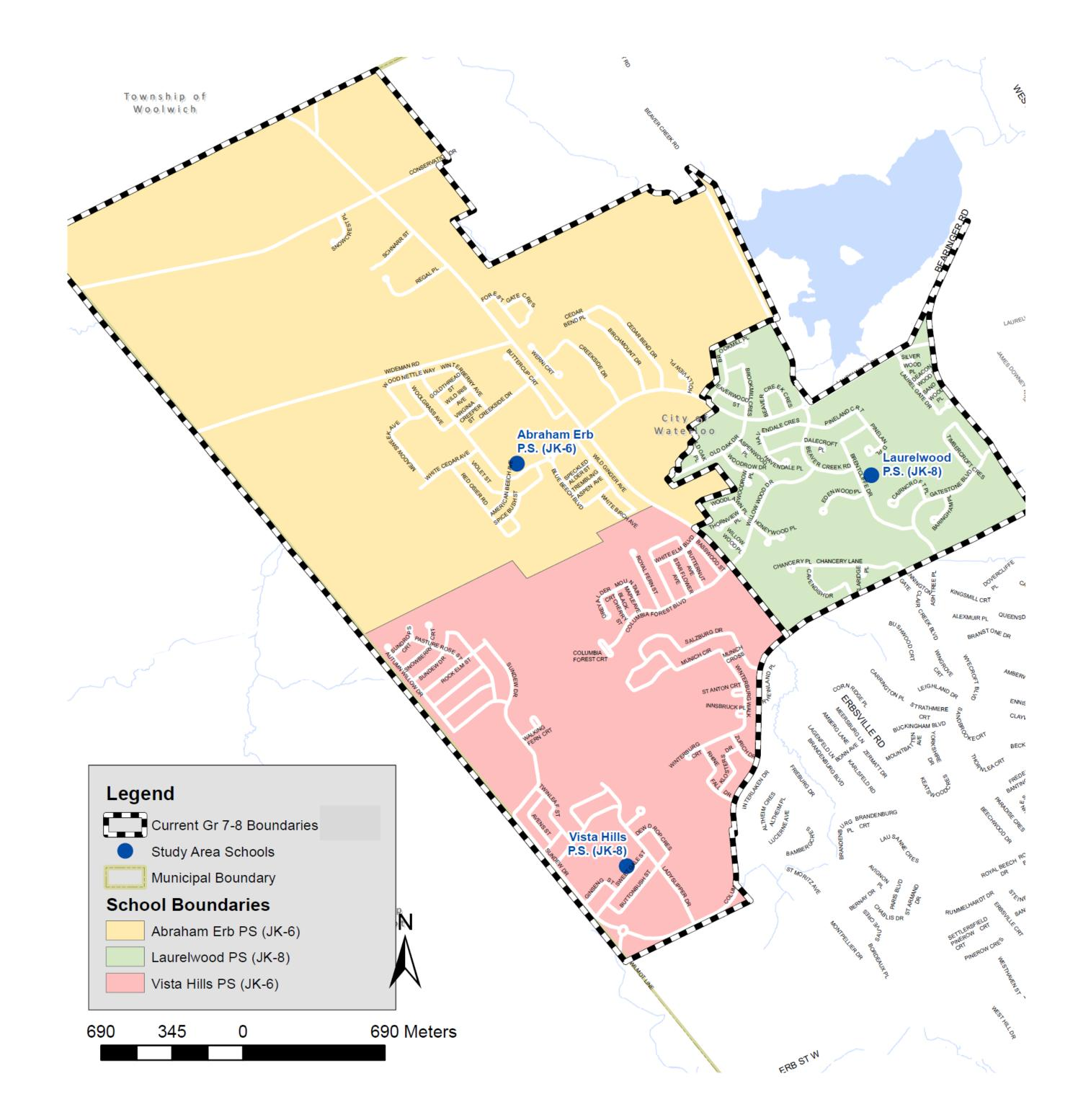
## West Waterloo Elementary Boundary Study Process





<sup>\*</sup>Scenario development and evaluation may go through multiple iterations as scenarios are evaluated and new ideas are shared



## West Waterloo Elementary Boundary Study – Status Quo

### Description:

Status Quo/No Change – Current boundaries and enrolment situation

## BACKGROUND

•November 23, 2015

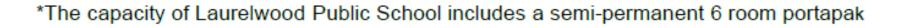
WRDSB approved recommendations of the West Waterloo Elementary School Boundary Study


Established a boundary for Vista Hills PS (opened September 2016)

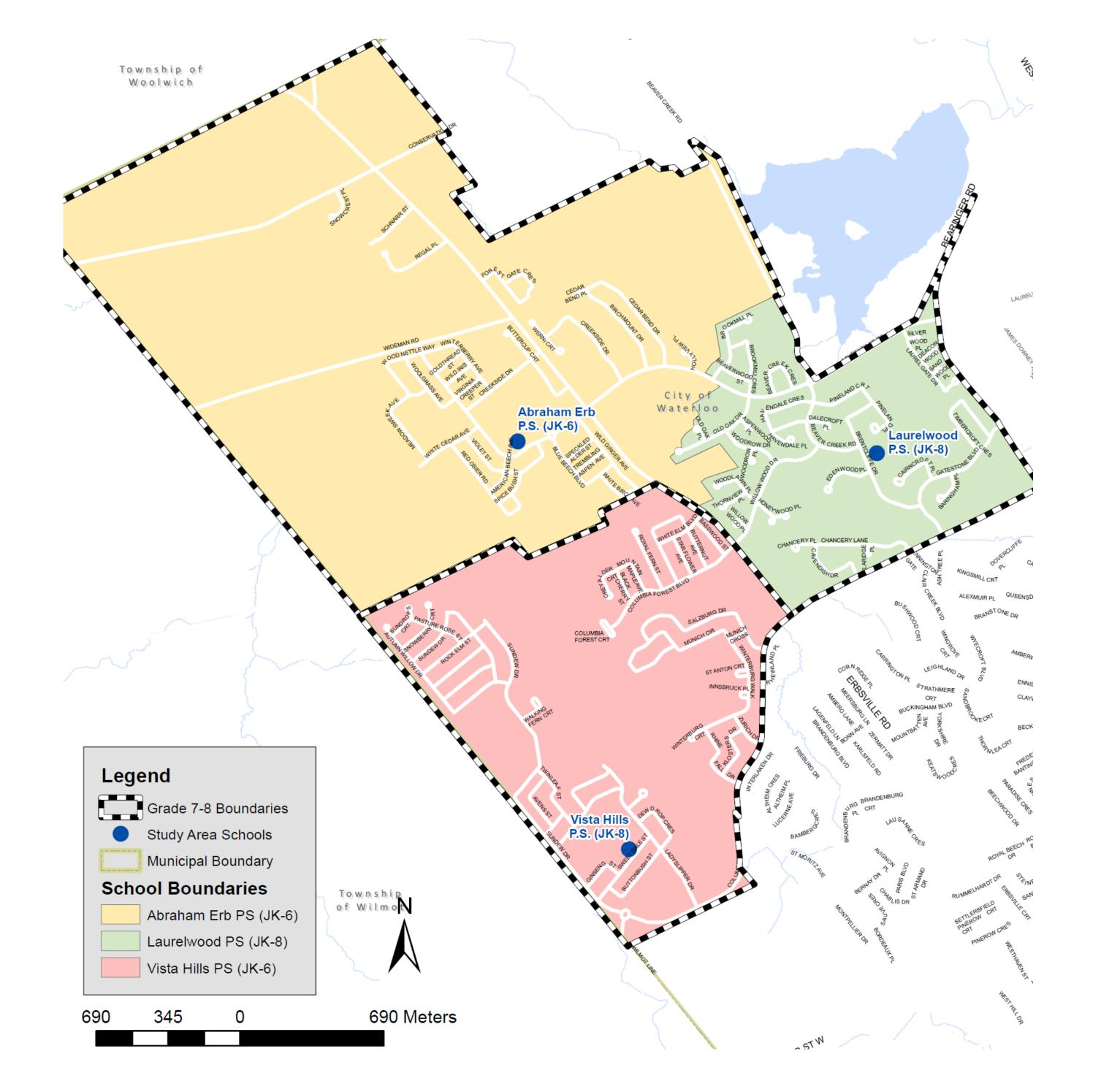
- Phase 2 Boundary Study
  - •Recommendation for a second phase of study to consider redirecting Abraham Erb PS to Laurelwood PS for Grades 7-8

School	Capacity	Current Portables	2018 (Oct.31)	2019	2020	2022	2024	2026	2028
Abraham Erb Public School	487	1	473	452	459	443	406	404	399
Laurelwood Public School	504*	6	562	522	514	474	456	465	466
Vista Hills Public School	643	5	758	905	987	1144	1142	1105	1107

Abraham Erb students currently attend Vista Hills PS for 7-8







# West Waterloo Elementary Boundary Study - Scenario 1

### Description:

Redirect Abraham Erb PS Grade 6 class to Laurelwood PS rather than Vista Hills PS for Grade 7 and 8.

### SCENARIO 1 IMPLICATIONS (vs Status Quo)

Scenario 1 - Abraham Erb PS to Laurelwood PS for 7-8

#### **ENROLMENT**

- Some relief at Vista Hills PS but continues to be overcrowded
- Enrolment increase at Laurelwood
- No change to Abraham Erb

#### TRANSPORTATION

 One new bus required for Abraham Erb Gr 7-8 students to Laurelwood (\$42K/Annually)

#### **PORTABLES**


- More portables may be required at Laurelwood PS
- Fewer portables at Vista Hills, but still projected to need 16

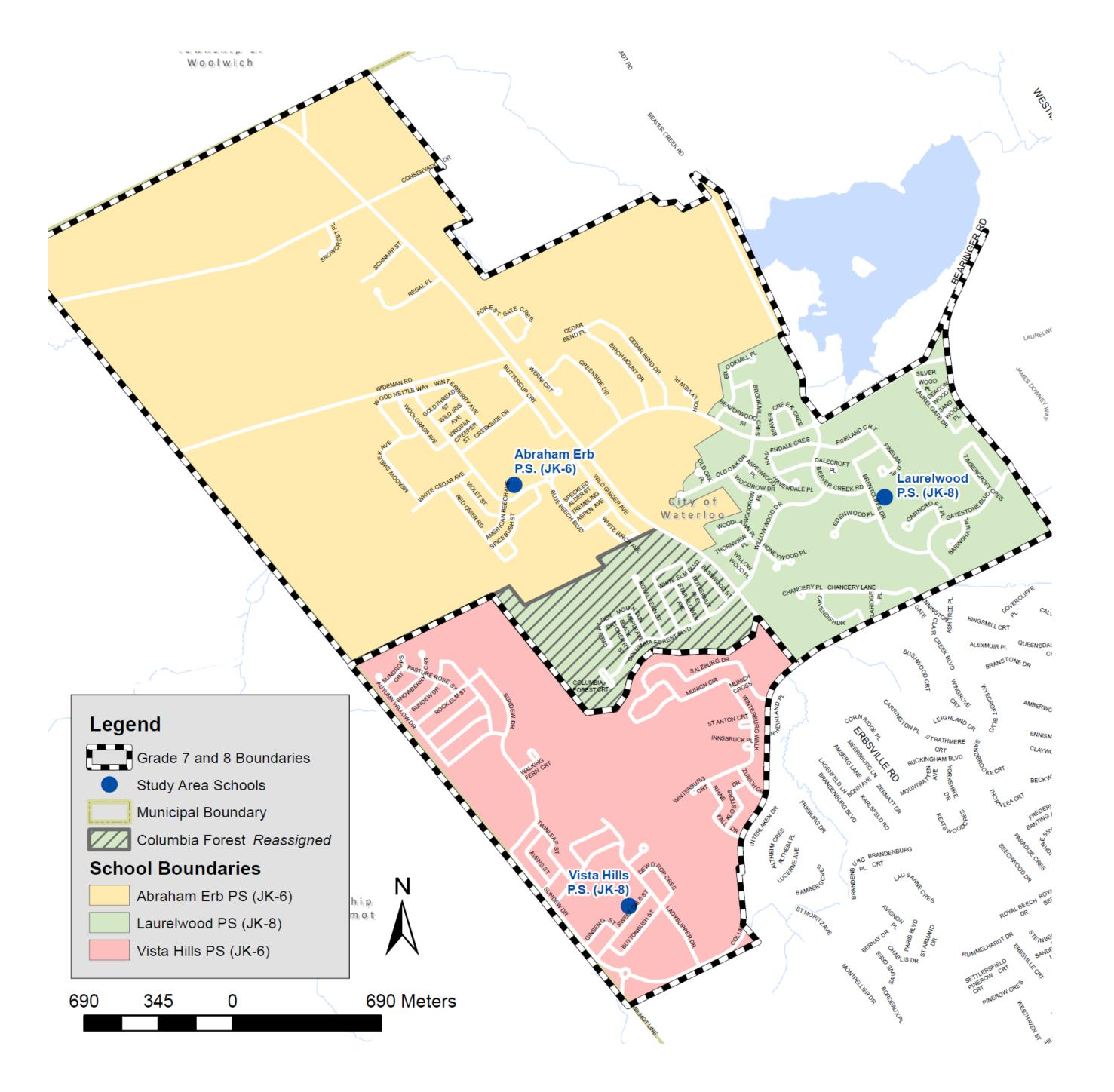
#### **TRANSITIONS**

Abraham Erb students transition to Laurelwood for Grade 7-8 instead of Vista Hills

School	Capacity	Current Portables	2018 (Oct.31)	2019	2020	2022	2024	2026	2028
Abraham Erb Public School	487	1	473	452	459	443	406	404	399
Laurelwood Public School	504*	6	562	604	648	600	595	564	568
Vista Hills Public School	643	5	758	822	853	1018	1003	1006	1005

<sup>\*</sup>The capacity of Laurelwood Public School includes a semi-permanent 6 room portapak





School	Capacity	Current Portables	<b>2018</b> (Oct.31)	2019	2020	2022	2024	2026	2028
Abraham Erb Public School	487	1	473	452	459	443	406	404	399
Laurelwood Public School	504*	6	562	769	810	763	738	701	705
Vista Hills Public School	643	5	758	658	691	855	860	869	869

<sup>\*</sup>The capacity of Laurelwood Public School includes a semi-permanent 6 room portapak

# West Waterloo Elementary Boundary Study - Scenario 3

### Description:

Redirect Abraham Erb PS Grade 6 class to Laurelwood PS rather than Vista Hills PS for Grade 7 and 8. Redirect Columbia Forest Neighbourhood to Laurelwood PS for JK to Grade 8.

## SCENARIO 3 IMPLICATIONS Scenario 3 - Abraham Erb PS to Laurelwood PS for 7-8, Columbia

Scenario 3 - Abraham Erb PS to Laurelwood PS for 7-8, Columbia Forest Neighbourhood to Laurelwood

#### **ENROLMENT**

- Enrolment relief at Vista Hills PS
- Enrolment pressure shifted to Laurelwood
- No change to Abraham Erb PS

#### TRANPORTATION


- No net new transportation costs because fewer buses to Vista Hills PS
- Walkable to Laurelwood, apart from Kindergarten
- Bus required for Abraham Erb Gr 7-8

#### <u>PORTABLES</u>

- Laurelwood PS projected to require 13 portable classrooms by 2020
- Vista Hills PS projected to require fewer portables

#### **TRANSITIONS**

- Abraham Erb students transition to Laurelwood for Grade 7-8 instead of Vista Hills
- Additional transition for families impacted by the opening of Vista Hills, predominantly those who attended Edna Staebler PS in 2015.



# Legend Grade 7 and 8 Boundaries Study Area Schools Municipal Boundary Vista Hills 🎺 New DAs **School Boundaries** [ @ w/ m/ s; h/ i/ p\_ Abraham Erb PS (JK-6) Laurelwood PS (JK-6) Vista Hills PS (JK-8)

School	Capacity	Current Portables	2018 (Oct.31)	2019	2020	2022	2024	2026	2028
Abraham Erb Public School	487	1	473	452	459	443	406	404	399
Laurelwood Public School	504*	6	562	604	648	600	595	564	568
Vista Hills Public School	643	5	758	822	781	845	811	814	810

#### \*The capacity of Laurelwood Public School includes a semi-permanent 6 room portapak

# West Waterloo Elementary Boundary Study - Scenario 5

## Preferred Option

### Description:

Redirect Abraham Erb PS Grade 6 class to Laurelwood PS rather than Vista Hills PS for Grade 7 and 8.

Establish Two New Development Areas to be assigned to a holding school outside of the Study Area

### SCENARIO 5 IMPLICATIONS (vs Status Quo)

#### **ENROLMENT**

- Removes future students from the study area
- Enrolment relief at Vista Hills PS
- Enrolment increase at Laurelwood
- No change to Abraham Erb
- TRANSPORTATION
- One new bus required for Abraham Erb Gr 7-8 students to Laurelwood (\$42K/Annually)
- Additional buses required for DA students to holding school(s)

#### PORTABLES

- Reduces portable requirements at Vista Hills
- May be required at holding school(s)

#### <u>TRANSITIONS</u>

Abraham Erb students transition to Laurelwood for Grade 7-8 instead of Vista Hills



## Questions and Comments

